SPARE PARTS CATALOGUE

CHAIN SAW

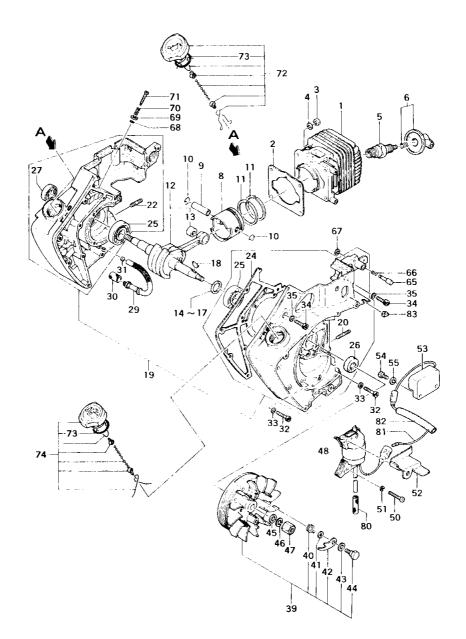
MODEL

ECS-370

SERIAL No.-D I 70955

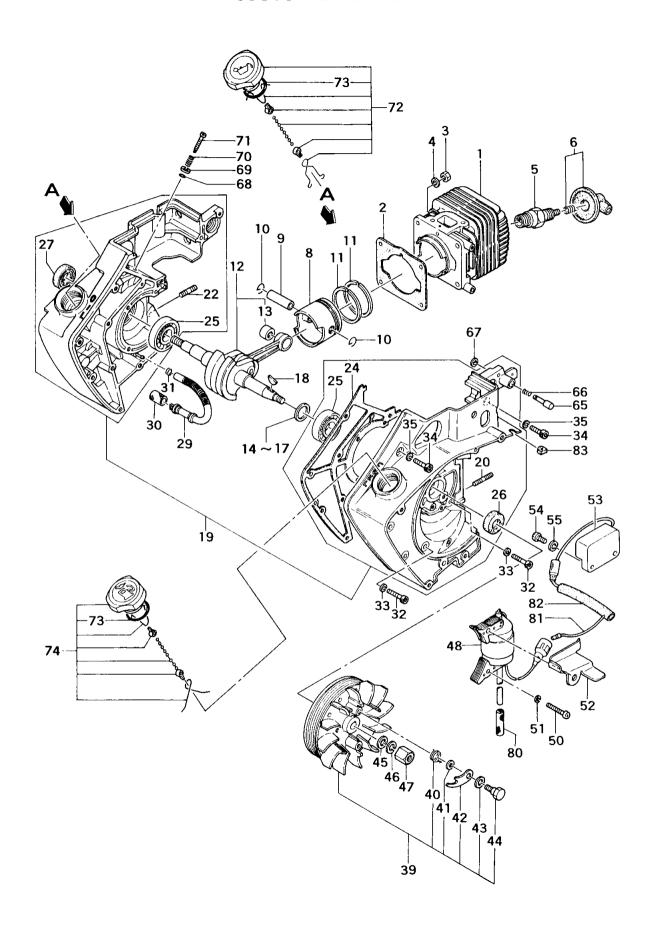


FIG. 1 ENGINE



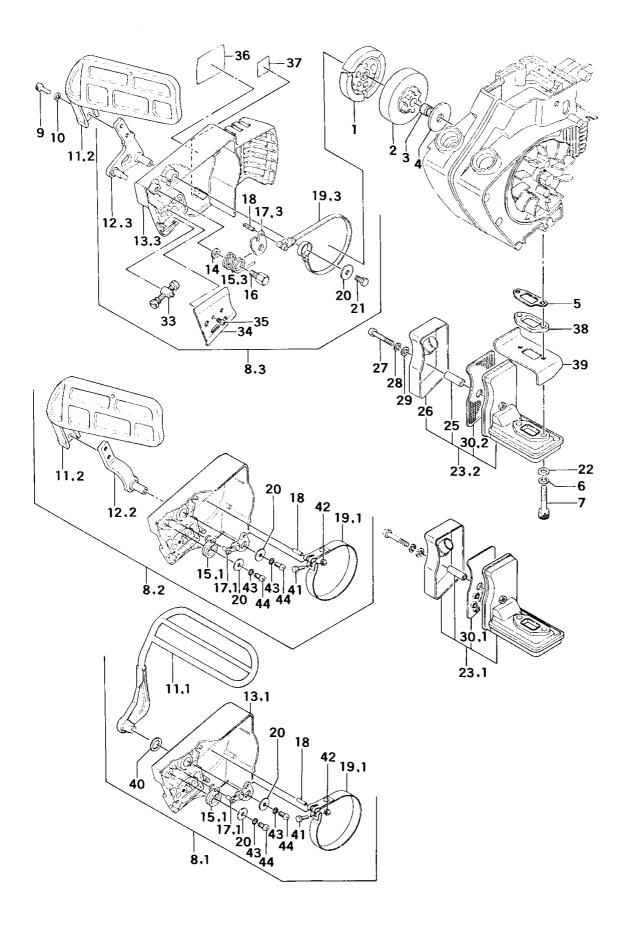
	1
t	002 0322 5
1	017 0080 8
4	991 0015 5
4	992 1012 4
1	018 0250 0
1	157 0020 9
1	031 0580 7
1	037 0030 9
2	039 0000 2
2	041 0050 4
1	046 0330 4
	1 1 2

FIG. 1 ENGINE



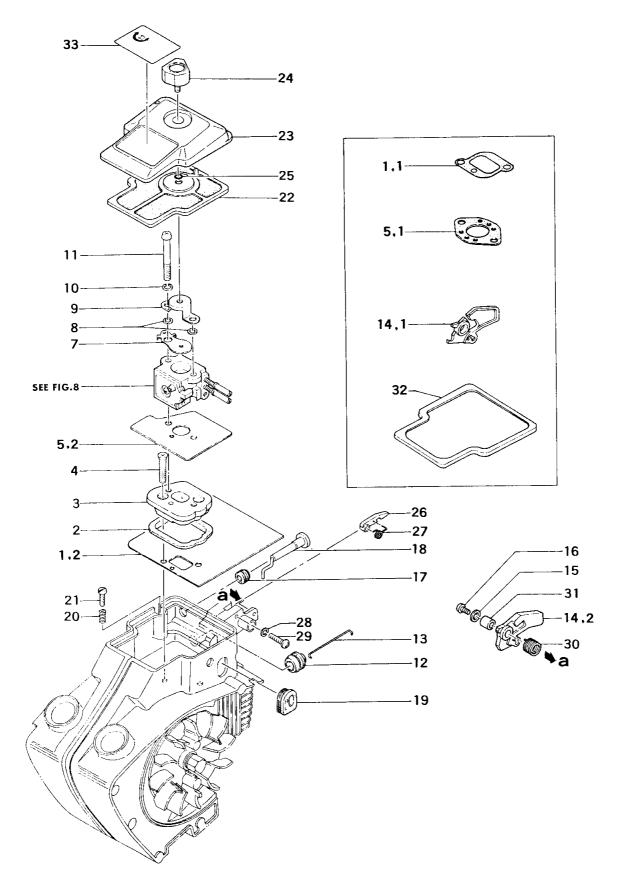
					, , , , , , , , , , , , , , , , , , , ,
	RENCE IMBER PRODUCTION E	ART		QUANTITY SERIAL N	2ER
	RENCE IMBER PRODUCTION OF	PART NAME		14/12	UNBER SPARE PART
1.66	MEER	at Wh		QUANTITY SERIAL N	ARENBER
RE'M	PRAU	PAT	_/	aur sei	SPAUN
	FIG.1 ENGI	NE			
	_		١,		999 6207 2
1-013	444-05041-353	NEEDLE BEARING F-910	1		777 8201 2
1-014 1-015	1	CRANK SHAFT SHIM 0.05 CRANK SHAFT SHIM 0.10	V V		071 0040 6 071 0041 5
1-016		CRANK SHAFT SHIM 0.15	v		071 0042 4
1-017	· ·	CRANK SHAFT SHIM 0.20	Įv		071 0043 3
1-018 1-019	072-01850-901	WOUD-RUFF KEY 3X13X4.5 CRANK CASE ASS*Y	1		072 0080 1
1-020	100-00501-200	STUD BOLT 5x26	2		100 0020 5
1-022	100-00100-201	STUD BOLT 5X21	2		100 0000 1
1-024 1-025	1	CRANK CASE GASKET BALL BEARING #6202	1 2		090 0112 5 399 6139 8
1-026	999-66122-200	OTL SEAL TB12227	ī		999 6609 2
1-027	999-66152-500	OIL SEAL 15257	1		999 6622 3
1-029	505-32350-203	į.	1		505 0062 0
1-030 1-031	510-32350-200 680-00803-202	L Company	1		510 0120 5 680 0091 2
1-032		HEX. HULE BOLT 5X25	10		990 5014 4
1-033 1-034	992-10050-012	S.WASHER 5 HEX. HOLE BOLT 5X22	10	1	992 1012 4
1-035 1-039	992-10050-012	S.WASHER 5 MAGNETO ROTOR ASS*Y	2	-8045745	992 1012 4 155 0360 2
1-039	155-21704-911		1	8045746-	155 0781 7
1-040 1-041	790-01800-200 786-00601-200	STARTER PAWL SPRING STARTER PAWL WASHER	2		790 0040 2 786 0000 3
1-042	188-00601-203	1 '	2		788 0010 4
1-043	822-01006-200	STARTER PAWL SHIM 0.35T	2	-C207933	822 0010 5
1-043	822-00601-200 793-10200-200	STARTER PAWL SHIM 0.6T	2	C207934-	822 0000 8 793 0030 6
1-045	t .	FLYWHEEL WASHER	ī		065 0000 3
1-046	992-10070-012	S-WASHER 7	1		992 1024 9
1-047			li l		066 0050 5
1-048 1-050	167-20763-800 990-11040-181	IGNITION COIL COMP.	1 2	1	167 0770 8 990 1042 1
1-051	992-10040-012	1	2	1	992 1007 2
1-052 1-053	178-01800-230	CORD CLAMP IGNITOR TTI-1E	1		198 0165 4
1-053	790-11040-161		# 1 2		159 0372 5 990 1040 3
1-055	992-10040-012	S.WASHER 4	2		992 1007 2
1-065	064-32300-201	PUSH PIN	ı		064 0050 1
1-066 1-067	066-32300-201 791-00100-200	STUPPER SPRING STOP RING 3	1		066 0420 6 791 0000 1
1-068	779-67003-000		1		999 6701 3
1-069	992-01040-011	WASHER 4	1		992 0031 0
1-070		ADJUSTER SPRING DIL PUMP ADJUSTER	1 1		502 0090 2 501 0110 2
1-071 1-072		OIL TANK CAP ASS'Y	li		624 0021 3
1-073	999-67022-000		2		999 6723 5
1-074	í	FUEL TANK CAP ASSTY	1	431307	635 0110 0
1-080 1-081		CORD INSULATOR TUBE	1	A312061-	755 0000 7 178 0110 8
1-082	203-01800-200	CORD GRUMMET	1		203 0040 1
1-083	203-06000-200	PRIMARY CORD GROMMET	1		203 0090 6

FIG.2 CLUTCH & BRAKE



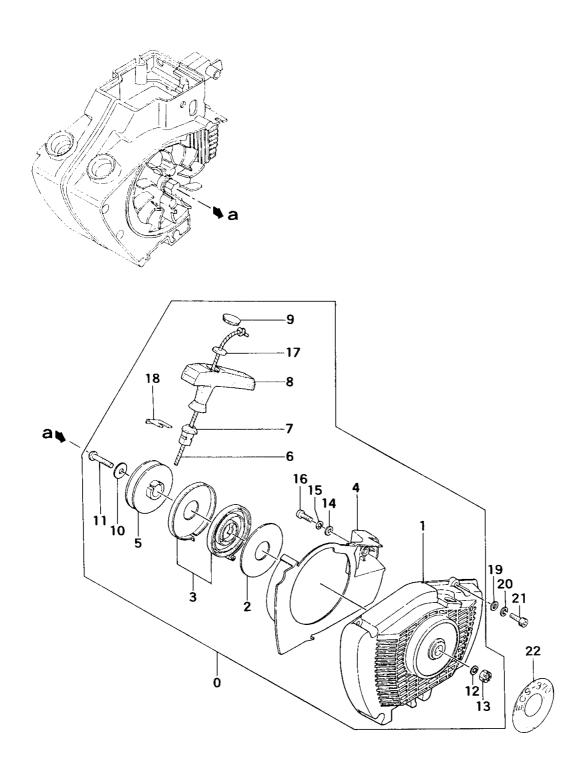
				QUANTITY SERIAL MU	7 7
	ETCE PRODUCTION PO	AK.			MBER
	ENCE PRODUCTION P	PART NAME		TITY OL NU	MEE. SPANIMER
REFER	MB PROUME	PART		QUARY SERIA	SPARUMB
				<u> </u>	
		H & BRAKE	1.		
2-001 2-002	287-01801-800 310-01800-811	CLUTCH COMP. CLUTCH HOUSING COMP. 1/4 *	1		287 0010 2 310 0021 9
2-002 2-003		CLUTCH HOUSING COMP. 3/8 * NEEDLE BEARING 101310	1		310 0030 7 999 6210 6
2-004 2-005	358-01800-200	CLUTCH WASHER MUFFLER GASKET	1		358 0000 4 737 0140 6
			2		992 1019 7
2-006 2-007		HEX. HOLE BOLT 6X35	2	-0170255	990 5025 0
2-007 2-008•1		HEX. HULE BULT 6X40 SIDE CASE ASS*Y	2	D170256- -C117547	990 5036 6
2-008+2	040-32056-901	SIDE CASE ASS*Y SIDE CASE ASS*Y	1	-0170256 0170256-	040 0480 0
				-8207633	990 5002 9
2-009 2-009	990-51050-103	HEX. HOLE BOLT 5X8 HEX. HOLE BOLT 5X10	2	8207634-	990 5003 8
2-010 2-011•1	992+10050-012 380-32351-802	S.WASHER 5 BRAKE HANDLE COMP.	2	-B172678	992 1012 4 380 0050 2
2-011•2 2-012•2	380~32600~803	BRAKE HANDLE COMP. BRAKE LEVER COMP.	1	B172679-	390 0070 6 361 0050 3
ļ					
	040-32050-213	BRAKE LEVER COMP. SIDE CASE	1	0170256- -C117547	361 0031 8 040 0201 7
2-013+3 2-014	040-32055-221 H71-32367-200	SIDE CASE SPECIAL WASHER B	1	C117548-	040 0372 8 871 0030 7
2-015+1	374-32350-210	BRAKE SPRING	ı	-8172678	374 0181 0 374 0191 7
	374-32367-210		1		
2-016 2-017•1	382-32367-210 379-32350-800	BRAKE LINK COMP.	11	-8172678	382 0031 1 379 0040 5
2-017•3 2-018	373-32367-201	BRAKE ARM SPRING PIN 4X12	1	B172679-	373 0100 8 993 2015 7
2-019-1	378-32350-800	BRAKE BAND COMP.	1	-B172678	378 0050 5
2-019,3		BRAKE BAND COMP.	1	B172679-	379 0062 0
2-020	k	BRAKE SHAFT WASHER BRAKE SHAFT WASHER	1	B172678	368 0050 2 368 0120 4
5-051	383-32367-210 992-01060-011	STEP BOLT B	1 2	C154795-	383 0181 6 992 0040 8
2-022 2-023•1	705-01800-921	MUFFLER ASS*Y	1		705 0312 6
2-023•2	705+01802-930	MUFFLER ASS*Y W/SPARK ARRESTER	l l		705 0324 1
2-025 2-026		MUFFLER COLLAR MUFFLER BODY B COMP.	1		740 0080 5 717 0331 8
2-027	970-11050-351 972-10050-012	SCREW 5X35			990 1090 8 992 1012 4
2-028 2-029	792-01050-011	WASHER 5	ī		992 0035 6
2-030,1	722-01802-200	SPARK ARRESTER	1	-C117546	722 0180 6
2-030•2 2-033		SPARK ARRESTER TENSION ADJUSTMENT HOLT ASSTY		6117547-	732 0070 9 116 0070 5
2-034	462-32350-210	GUIDE PLATE B	ì		462 0111 5
2-035 2-036	1	NAME PLATE ECS-370	1 1		990 1025 4 996 1160 5
2-037	931-32377-201	EARMUFF CARE MARK	1		931 0030 6
2-038 2-039	1	MUFFLER FLANGE MUFFLER GASKET	1	D170256-	718 0340 3 737 0370 3
2-040	070-00601-201	CRANK SHAFT WASHER 12X18	1	-8172678	070 0000 1
2-041 2-042	990-21040-081	Į.	1	-8172678 -8172678	990 2195 5
2-043 2-044	992-10050-012	S. WASHER 5	2	-8172678 -8172678	992 1012 4 990 1062 5
2-044	330-1101	JUNEA JAIO	<u> </u>	1	, , 0 1002 9

FIG.3 CARBURETOR & CLEANER



	/01	J.RT			OEP /
REFRU	ENCE PRODUCTON PO	PART MAME		QUANTITY SERIAL N	JUNEER SPARE PART
REMU	PRAUM	PAR	_/	aur ser	SPAU
	FIG.3 CARBU	JRETOR & CLEANER			
	133-01850-201 409-01800-200 409-01800-210 404-01800-203	INLET MANIFOLD GASKET HEAT SHIELD CARBURETUR INSULATOR RUBBER CARBURETUR INSULATOR RUBBER CARBURETUR INSULATOR F+H+SCREW 5x25	1 1 1 1 2	-8172678 8172679- -8172678 8172679-	403 0100 8 133 0290 0 409 0000 7 409 0001 6 404 0120 9 990 1183 1
3-005+1 3-005+2 3-007 3-008 3-009 3-009	492-01850-200 700-32350-211 708-32350-200 476-01802-200	CARBURETOR GASKET CARBURETOR GASKET CHOKE VALVE CHOKE VALVE SHIM ELOW OVER CHECK BOARD BLOW OVER CHECK BOARD	1 1 2 1	-B172678 B172679- -B172678 B172679-	402 0051 2 402 0210 1 700 2470 6 708 0150 1 476 0010 4
3-010 3-011 3-012 3-013 3-014+1 3-014+2	490-32050-201 060-32050-212	SCREW 5X45 THROTTLE GUTDE	2 2 1 1 1	-8173657 8173658~	972 1012 4 970 1098 0 491 0081 3 490 0080 7 050 0251 8 060 0252 7
3-015 3-016 3-016 3-017 3-018 3-019		SCREW 3X12 SCREW 3X14 SECONDARY CORD GROMMET CHUKE BUTTON COMP•	1 1 1 1 1	8173658- -8173657 8173658-	513 0050 4 970 1017 5 970 1018 4 202 0011 2 704 0010 2 170 0100 1
3-020 3-021 3-022 3-023 3-023 3-024	990-06040-181 420-01800-801 051-32050-200 051-32050-210	CONTROL LEVER SPRING/RKII F.F.H. SCREW 4X18 CLEANER ELEMENT COMP. CLEANER COVER CLEANER COVER CLEANER CAP COMP.	1 1 1 1 1	-A312060 A312061- -A312061	845 0010 2 970 0018 5 420 0010 7 051 0070 1 051 0071 0 156 0170 0
3-024 3-025 3-026 3-027 3-028 3-029	999-67003-000 259-32350-202	THROTTLE LOCK LEVER THROTTLE LOCK SPRING S.WASHER 4	1 1 1 1 1	A312062-	156 0171 9 999 6701 3 259 0100 3 261 0101 9 992 1007 2 990 1044 9
3-030 3-031 3-032 4-033	511-32050-200 431-01800-200	THROTTLE LEVER SPRING COLLAR CLEANER GASKET CLEANER COVER MARK ECS-370	1 1 1	B173658- B173658- -A275615	061 0440 5 511 0060 7 431 0040 8 912 0070 5

FIG.4 RECOIL STARTER

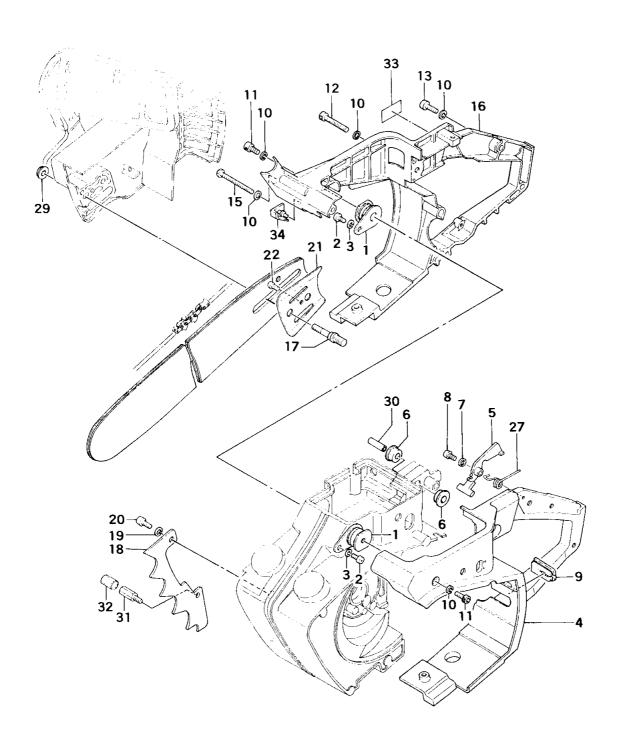


	apri
NCE	TON PART
REFULMBER PRODUC	BER
\$1.42 \$1.42	

QUANTITY SERIAL NUMBER

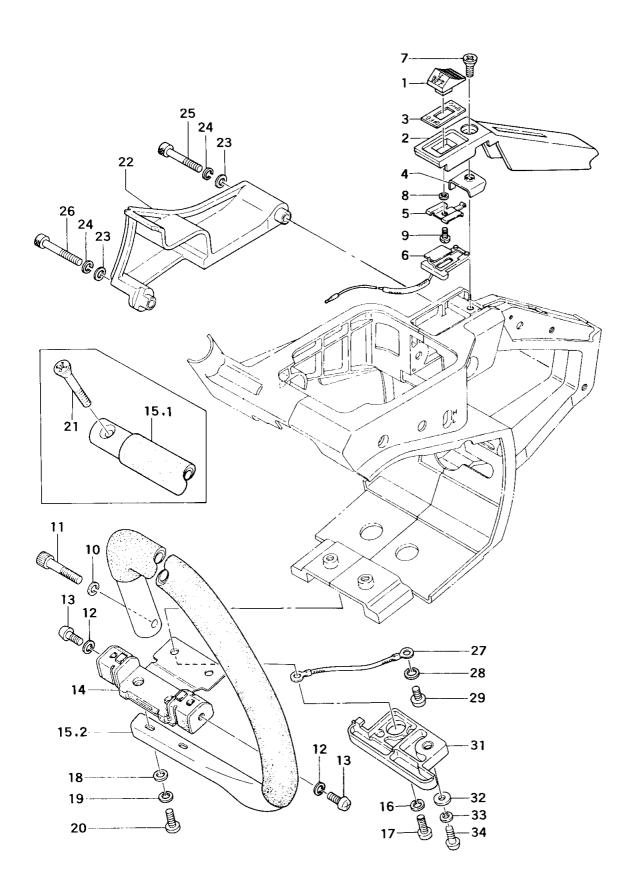
REFE	RENCE LIMBER PRODUCTION P	ART WAVE	/(QUANTITY SERIAL N	UMBER SPARE PART
	FIG.4 RECOI	L STARTER			
4-000 4-001 4-001 4-002 4-002 4-003	112-01850-801 112-01856-801 778-00601-201 827-04060-210 778-01800-900 778-00601-900 145-01850-202		1 1 1 1 1 1 1 1 1 1 1 1 1 1 1 1 1 1 1 1	-C117540 C117541- -D170255 D170256- -D170255	756 0930 2 112 0700 9 112 1520 6 778 0010 1 827 0071 1 778 0040 2 778 0120 1 145 0000 8
4-005 4-006 4-007 4-008 4-009 4-010 4-011	793-01800-200 790-11600-200 785-11600-202 833-10207-200 992-08050-006 990-11050-251	STARTER HANDLE STAPTER HANDLE CAP SPECIAL WASHER 5 SCREW 5X25	1 1 1 1 1		774 0031 6 783 0070 1 780 0120 8 785 0140 7 833 0000 8 992 0068 4 990 1062 9
4-012 4-013 4-014 4-015 4-016 4-015 4-017 4-018	991-20050-011 992-00050-011 992-10050-012 993-11052-013 990-11050-201 795-11600-200 781-11600-200	S.WASHER 5 TAPPING SCREW 5X20 SCREW 5X20 ROPE STOPPER HANDLE GUIDE HOLDER METAL	1 1 1 1 1 1 1 1 4	-D1 30490 01 30491- C207 934-	992 2003 5 991 2001 0 992 0009 1 992 1012 4 993 1006 0 990 1077 7 795 0050 4 781 0060 8
4-019 4-020 4-021 4-022	992-10050-012	HEX. HOLE POLT 5X15	4 4 1		992 1012 4 990 5006 5 915 0070 6

FIG.5 REAR HANDLE



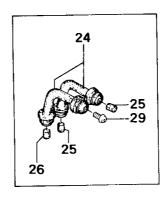
DE LE	LARGER PRODUCTION P	ART PART HAME		QUANTITY SERIAL N	IMBER SPARE PART
	FIG.5 REAR	HANDLE			
5-001 5-002 5-003 5-004 5-004 5-005	990-11050-121 992-10050-012 010-32050-201	S.WASHER 5 HANDLE/REAR A HANDLE/REAR A	2 2 2 1 1	-C207933 C207934-	272 0050 7 990 1065 2 992 1012 4 010 0230 0 010 0231 9 257 0020 0
5-006 5-007 5-008 5-009 5-010 5-011	992-01030-011 990-11030-081 202-01800-202 992-10050-012	SCREW 3X8 SECONDARY CORD GROMMET	2 1 1 1 5 2		250 0051 1 992 0028 6 990 1014 8 202 0051 0 992 1012 4 990 5006 5
5-012 5-013 5-015 5-016 5-016 5-017	990-11050-151 990-11050-451 011-32050-201 011-32050-213	· · · · · · · · · · · · · · · · · ·	1 1 1 1 2	-C207933 C207934-	990 5017 1 990 1069 8 990 1098 0 011 0080 6 011 0081 5 101 0050 3
5-018 5-019 5-020 5-021 5-022 5-027	990-11040-061	S-WASHER 5 SCREW 5X12 GUIDE PLATE A	1 2 2 1 2		460 0132 4 972 1012 4 990 1065 2 461 0141 9 990 1025 4 258 0090 6
5-029 5-030 5-031 5-032 5-033 5-034	251-32350-200	CHOKE MARK	2 1 1 1 1	B107332- B107332-	121 0050 9 251 0210 7 125 0022 4 709 0270 2 913 0130 7 240 0070 3

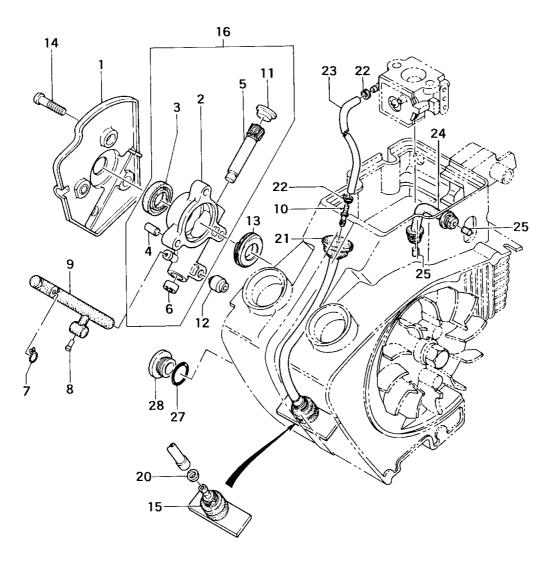
FIG.6 HANDLE & STOP SWITCH



	, kar		aka .
REFERENCE PRODUCTOND	PART NAME	QUANTITY SERIAL T	SPART SPART
FIG.6 HAND	LE & STOP SWITCH		
6-003 925-32350-200 6-004 272-04015-204 6-005 261-01800-201	HANDLE GRIP B		258 0001 2 226 0060 2 925 0040 8 272 0001 6 261 0010 4 178 0311 3
6-007 990-12050-121 6-008 992-00040-011 6-009 990-11040-061 6-010 992-10060-012		1 -D170255 1 0170256- 1 1 C207934- 1 C207934-	990 1181 3 990 1217 1 992 0008 2 990 1025 4 992 1019 7 990 5023 2
6-015+1 209-32055-800	SCREW 5X12 DAMPER FRONT COMP. FRUNT HANDLE COMP. FRONT HANDLE COMP.	2 2 1 1 -C 20 7933 1 C 20 7934-	972 1012 4 990 1065 2 219 0041 5 209 0020 9 209 0120 2 972 1012 4
	WASHER 5 S-WASHER 5	2 2 2 2 1 -C 20 7 9 3 3	970 1065 2 972 0035 6 972 1012 4 970 1069 8 970 1196 5 800 0081 3
6-024 992-10050-012 6-025 990-51050-303 6-026 990-51050-353 6-026 990-51050-403	SMALL WASHER 5 S.WASHER 5 HEX. HOLE BOLT 5X30 HEX. HOLE BOLT 5X35 HEX. HOLE BOLT 5X40 GROUND CORD COMP.	2 2 1 1 -C117546 1 C117547-	972 0009 1 992 1012 4 990 5016 2 790 5017 1 790 5018 0 274 0060 1
	SCREW 5X10 EARTH CORD COVER SMALL WASHER 5 S.WASHER 5	1 1 1 1 1 1 1	992 1012 4 990 1962 5 797 0020 7 992 0009 1 992 1012 4 990 1070 4

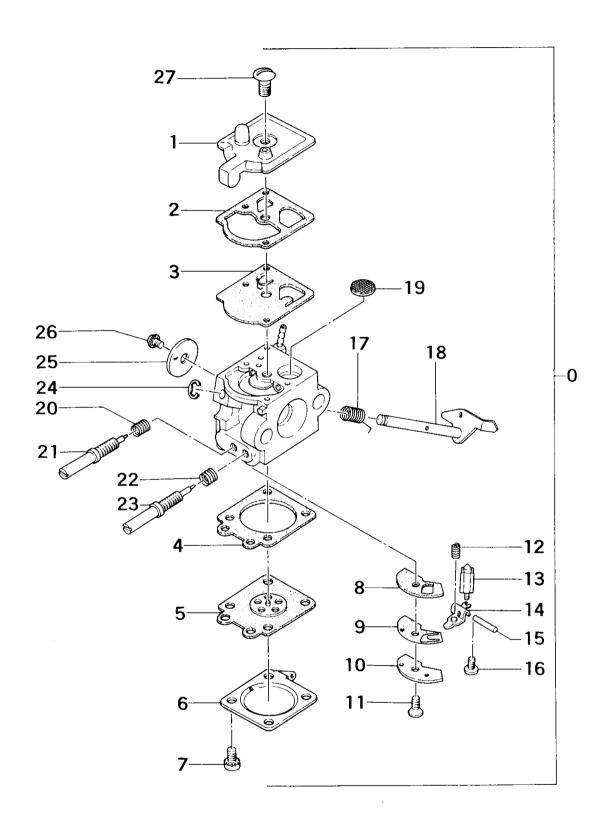
FIG.7 OIL PUMP





DE LA	LARGE PRODUCTION P	ART PART WANE		QUANTITY SERIAL T	JUMBER SPARE PART
	FIG.7 OIL P	UMP			
7-091 7-092 7-093 7-094 7-095 7-096	088-32350-800 999-66132-420 999-05040-800 085-32350-201 086-32350-211	GROMMET A	1 1 1 1 1 1 1 1 1 1 1 1 1 1 1 1 1 1 1 1		097 0001 5 088 0040 8 999 6618 0 999 0501 3 085 0020 3 086 0001 5
7-007 7-008 7-009 7-010 7-011 7-012	680-03113-200 516-32350-201 515-32350-201 497-32350-200 053-32500-201 622-00604-201	OIL JET OIL PIPE A PIPE JOINT GROMMET B	1 1 1 1 1	A312061-	680 0140 1 516 0030 1 515 0030 4 497 0030 1 053 0080 2 622 0020 0
7-013 7-014 7-015 7-016 7-020 7-021	088-32350-901 680-04019-210	SCREW 5X22 PUMP FILTER BODY ASS*Y OTL PUMP CASE ASS*Y	1 3 1 1 1 1		084 0020 6 990 1080 1 675 0240 6 089 0050 5 680 0162 3 678 0210 6
7-022 7-023 7-023 7-024 7-025 7-026	567-01800-200	FUEL PIPE	2 1 1 2 2 1	-D020480 D020481-	680 0010 7 700 1730 8 700 2810 6 565 0042 4 567 0000 2 566 0000 5
7-027 7-028 7-029	999-67012-500 525-32350-201 990-11040-101	OIL LEVEL CAP	1 1 1 1	-8045746	999 6715 6 525 0070 5 990 1029 0

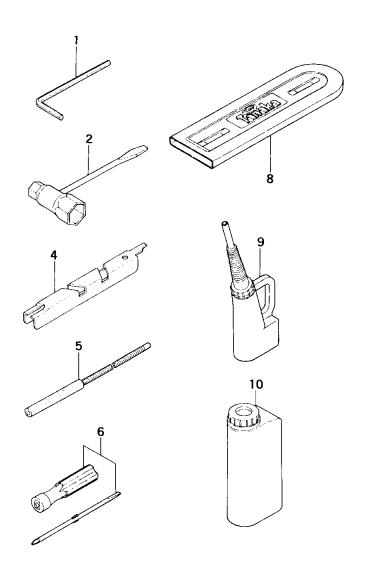
FIG.8 CARBURETOR



/.:	RENCE PRODUCTION P	ART NAME	QUANTITY SERIAL N	MBER SPARE PART
REPAI			auk sek	SP RIUM.
	FIG.8 CARBU	JRETOR		
8-000 8-001 8-002 8-003 8-004	575-25005-200 577-25001-200 576-25001-200 475-25001-200	PUMP GASKET PUMP DIAPHRAGM DIAPHRAGM GASKET	1 1 1 1 1 1 1 1 1 1 1 1 1 1 1 1 1 1 1 1	455 1860 9 575 0110 1 577 0070 4 576 0060 0 475 0080 6
8-005 8-006 8-007 8-008 8-009	476-25003-200 548-25014-200 522-25001-200 521-25001-200	CIRCUIT PLATE GASKET CIRCUIT CHECK VALVE DIAPHRAGM	1 4 1 1 1 1 1 1 1 1 1 1 1 1 1 1 1 1 1 1	474 0070 2 476 0120 4 548 0040 1 522 0030 6 521 0010 5
8-010 8-011 8-012 8-013	523-25001-200 524-25001-200 477-25007-200 603-25001-200	CIRCUIT PLATE SCREW VALVE SPRING		523 0040 0 524 0040 7 477 0080 0 603 0290 6
8-014 8-015 8-016 8-017			1 1 1	473 0060 8 605 0230 8 546 0030 0 486 0040 8
8-018 8-019 8-020 8-021 8-022 8-023	578-25001-200 623-25001-200 461-25005-200 485-25005-200	HIGH/LOW ADJUST SPRING LOW ADJUST SCREW	1 1 1 1 1 1 1 1 1 1 1 1 1 1 1 1 1 1 1 1	464 0031 0 578 0020 6 623 0170 5 461 0060 1 485 0080 9 460 0050 7
8-024 8-025 8-026 8-027	489-25001-200 48-25001-200 467-25003-200 514-25001-200	THROTTLE VALVE SHUTTER SCREW	1 1 1 1	489 0020 5 488 0020 8 467 0010 8 514 0010 3

***************************************	••••••	 		
		 	•••••	
		 	••••	•••••

FIG.9 TOOLS



REAL	REINCE PRODUCTION PART JAME PRODUCTION PART PART MANE	QUANTITY	ENIAL NUMBER SPARE PART
	FIG.9 TOOLS		
9-001	1813-20000-200 HEX+ WRENCH 4	1	813 0000 2
9-002	013-29323-501 COMBI BOX SPANNER 10X19	1	013 0280 6
9-004	930-32057-200 DEPTH GUAGE	1	930 0150 6
9-005	936-2000U-900 FILE ASS TY 5/32	1	936 0020 4
9-006	901-32600-900 DRIVER ASS*Y	1	901 0020 0
9-008	946-37052-201 CHAIN COVER 14	[1.]	946 0100 6
9-008	947-32055-201 CHAIN COVER 16	i	947 0110 0
	840-32600-900 FUEL MIXING DILER ASS'Y	1	840 0060 2
9-009			